Emergency Aid Camp Infrastructure Community Water Filter

Flow Rate:

300 liters per hour*

Ultra-filtration Filter Capacity:

>1,000,000 liters.

Operating Life:

>5 years**

Bacteria Retention:

>99,999% (log 6)

Virus Retention:

>99,999% (log 4)

MWCO:

150,000 Dalton's (equivalent to 0.01 Microns)

US Compliance:

EPA-US National Primary Drinking Water Regulations under the Safe Water Drinking Act 95-523.

Dry Weight:

12kg

Dimensions of Packaged System:

Height: 480mm Width: 250mm Depth: 250mm

Units Per Pallet:

20



Cleaning Procedure:

120 microns mesh screen cleaning

Two ways cross flow, built-in cleaning system Built-in flushing system Built-in backwashing system

Pressure Control:

3.5 Bar security valve

Warranty:

1 year international limited





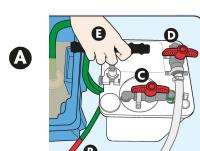
Butyl Products Ltd.

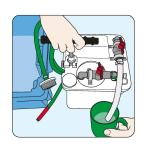
Lingfield House, 11 Radford Crescent, Billericay, Essex, CM12 0DW, United Kingdom. T: +44 (0) 1277 653 281 E: enquiries@butylproducts.co.uk W: butylproducts.co.uk

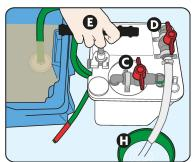
Emergency Aid Camp Infrastructure **Community Water Filter Kit HF**

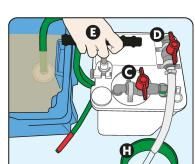
- 1. NEVER drink water from pipe with the red stopper.
- 2. Empty dirty water in the bottom of the box or bucket once a week.
- 3. DO NOT store in sunlight. The heat could damage the filter.
- 4. CHECK water is clean-
- •Inlet pipe (A) in dirty water box.
 - •Red ended pipe (B) outside the box.
 - •Taps (C), (D) as shown above.
 - •Pump (E) until water comes out of red ended hose (B).
- 2. •Turn taps (C), (D) as shown above.
 - Pump (E) for clean water (H).
- 3. •After use, turn tap (**D**) to its original position to close.
- Take inlet out of dirty water.
- Turn taps as shown.
- Put outlet pipe into a mug of clean water.
- Pump.
- If bubbles keep coming out of the outlet pipe,

THE FILTER MAY **BE FAULTY. STOP USING IT** AND CONTACT YOUR SUPPLIER.











Butyl Products Ltd.

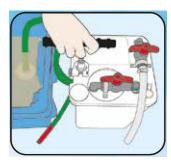
Lingfield House, 11 Radford Crescent, Billericay, Essex, CM12 0DW, United Kingdom. T: +44 (0) 1277 653 281 F: +44 (0) 1277 657 921 E: enquiries@butylproducts.co.uk W: butylproducts.co.uk



Emergency Aid Camp Infrastructure Community Water Filter Kit HF



1. Turn red taps as shown. Pump 4 times.



2. Turn red taps as shown Pump 8 times.



- Turn red taps as shown Pump clean water.
 - 4. If water flow is still low repeat 1, 2 and 3.

CLEAN THE INLET PIPE AND PRE-FILTER



5. Clean the inlet pipe.



Unscrew the pre-filter housing.



7. Clean the mesh pre-filter housing.



8. Replace the housing.

CHEMICALLY WASH - IN THE EVENING

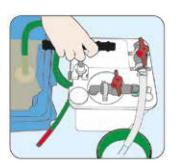


9. Unscrew the pre-filter.



10. Take the 5 tablets from

the pill pot. Put in the prefilter. Wait 10 minutes. Then replace the housing.



11. Turn red taps as shown.12. Leave filter overnight

